

GMT MONTHLY MEMBERSHIP PROGRESS REPORT

Results as of: 5/31/2018

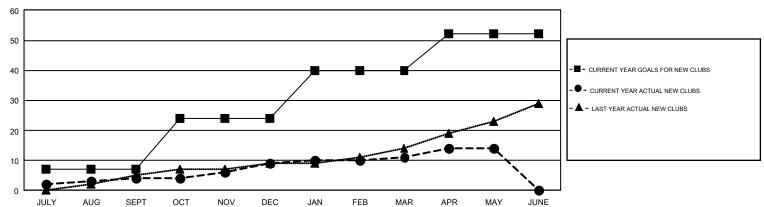
GMT Constitutional Area 1, Group E

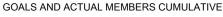
GMT: STACEY JONES

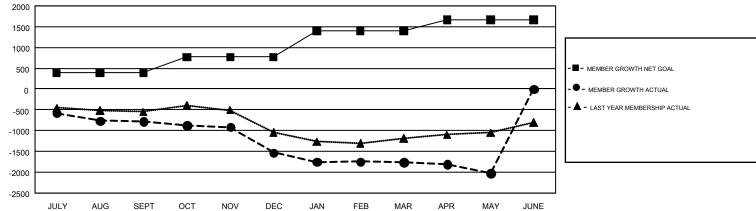
REPORT DOES NOT INCLUDE CLUBS IN UNDISTRICTED AREAS.

Clubs				Members				
	RESULTS FO	R 2017-2018		RESULTS FOR 2017-2018				
QUARTER	NEW CLUB GOAL	NEW CLUBS	DROPPED CLUBS	QUARTER	MEMBER GROWTH NET GOAL	MEMBER GROWTH ACTUAL	DROPPED MEMBERS ACTUAL (including transfers)	
JULY/AUG/SEPT	7	4	9	JULY/AUG/SEPT	385	864	1,529	
OCT/NOV/DEC	17	5	20	OCT/NOV/DEC	381	887	1,518	
JAN/FEB/MAR	16	2	8	JAN/FEB/MAR	636	1,061	1,148	
APR/MAY/JUNE	12	3	6	APR/MAY/JUNE	260	872	1,045	

GOALS AND ACTUAL NEW CLUBS CUMULATIVE







DROPPED CLUBS: 43		862 CLUBS OF 1,569 ADDED 1 OR MORE NEW MEMBERS	GENDER DISTRIBUTION MALE 23,397 (63.95%)		
DROPPED MEMBERS			FEMALE	13,192 (36.05%)	
DECEASED	575	CLICK HERE FOR CUMULATIVE	TOTAL FAMILY UNIT MEMBERS		6,765
CLUB CANCELLED 345 OTHER 4,313		MEMBERSHIP DATA	FAMILY MEMBERS PAYING HALF DUES		3,467
TOTAL	5,233				